


USER GUIDE



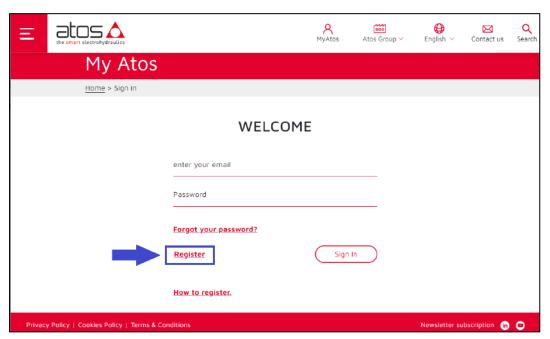


MyAtos Registration

Dear Customer, starting from July 2021 the Atos download area has been updated.

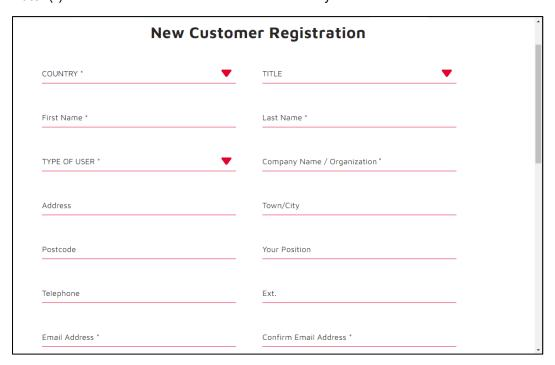
If you have never registered, follow these simple steps to make it.

1.1 Go to in MyAtos area and click on "Register"



1.2 Fill the following form

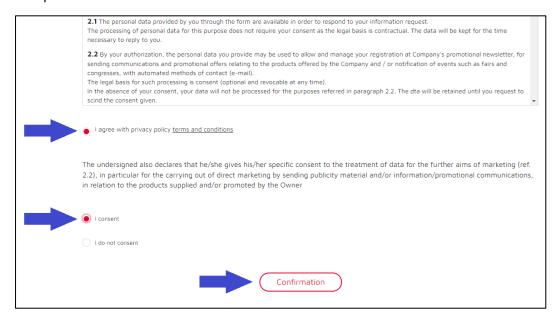
Note: (*) fields marked with an asterisk are mandatory



MYATOS-GUIDE/E-04 rev 07/24 page 2 of 6




1.3 Accept the terms and condition and treatment of data and click on "Confirmation"



1.4 Once the request will be approved you will receive the following email to set your password:

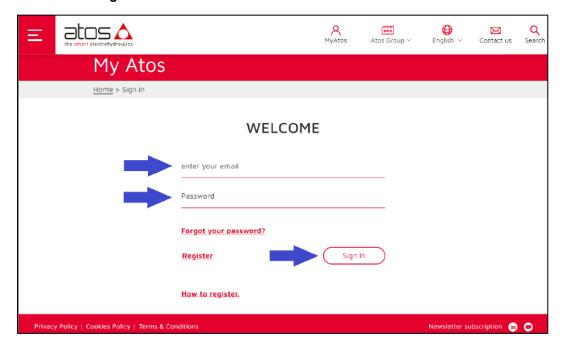
Note: for MyAtos registration issue, you can write at registration-support@atos.com



MYATOS-GUIDE/E-04 rev 07/24 page 3 of 6



1.5 Now, to access in MyAtos area, enter your email (see 1.2) and password previously created (see 1.4) and click on "Sign In"



MYATOS-GUIDE/E-04 rev 07/24 page 4 of 6



1.6 If you look for Atos programming software, fieldbus configuration files, USB drivers and manuals, click on "**Download area electronics**"



The Download area electronics always includes:

• E-SW-SETUP - free software

• Z-SW-SETUP - free software

• S-SW-SETUP - free software

• S-SW-SIZING - free software

• USB Drivers

• Fieldbus and IO-Link Configuration Files

• User Manuals

MYATOS-GUIDE/E-04 rev 07/24 page 5 of 6

